Potential Cardioprotective Effects of HM15275, a Novel Long-Acting GLP-1/GIP/GCG Triple **Agonist, in Animal Models of Hypertension**

¹Hanmi Pharm. Co., Ltd., South Korea

ABSTRACT

ntroduction & Objective: Obesity is a major risk for development of cardiovascular disease (CVD). Both cardiac output and total blood volume are elevated in obesity, which eventually leads to cardiac hypertrophy and fibrosis. To date, therapeutic benefits of several incretin drugs were observed in cardiovascular outcomes trials. Based on these findings, the present study evaluates the cardioprotective effects of HM15275, a novel long-acting GLP-1/GIP/GCG triple agonist, in animal models of hypertension.

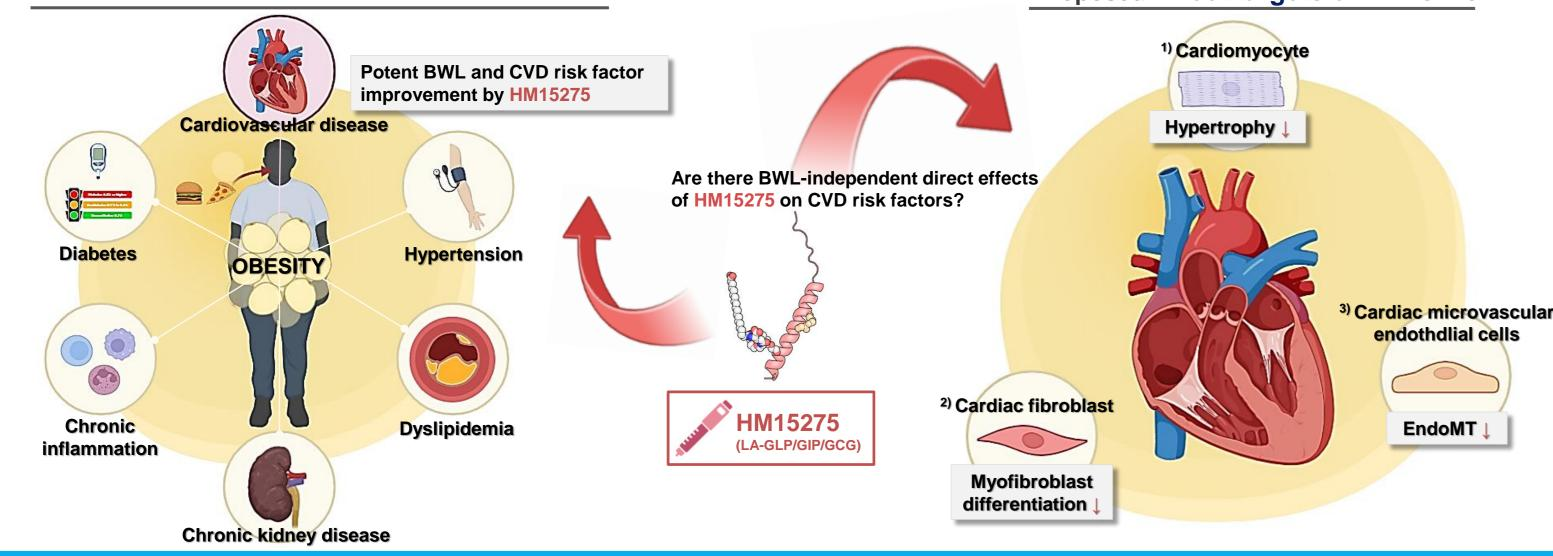
thods: Spontaneously hypertensive rat (SHR) was administered with HM15275 for 16 weeks. In angiotensin II (Ang II)-infused mice and AMLN mice, HM15275 was administered for 2 ~ 6 weeks, followed by the determination of cardiomyocytes size, and cardiac fibrosis (MT staining, collagen levels). To highlight CV benefits of HM15275, tirzepatide (TZP) was included as comparative control.

Results: In SHR, cardiomyocytes cell size determined by WGA staining was significantly reduced by HM15275 treatment compared to TZP (-52.3% vs. TZP; p<0.001). In line with these results, both interstitial and perivascular fibrosis (% of extracellular collagen area using MT staining) were significantly improved by HM15275 treatment (-52.8% vs. TZP; p<0.001). In Ang II mice, the levels of pro-collagen-1 α 1 were significantly decreased by HM15275 in the heart (-40.5% vs. TZP; p<0.001). Moreover, cardiomyocyte enlargement caused by Ang II was significantly reduced by HM15275 treatment for 2 weeks. Similar benefits were also confirmed in AMLN mice.

Collectively, the results showed that HM15275 could have more potent cardioprotective effects than TZP in hypertension mediated cardiac damage. Further mechanistic studies are needed to elucidate the MoA for the beneficial effects of HM15275.

BACKGROUND

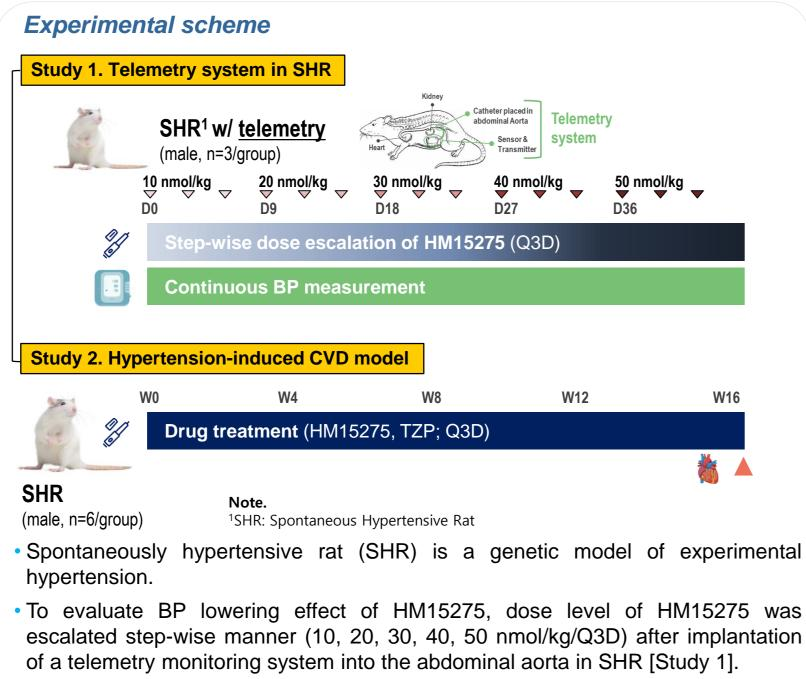
HM15275 could be an optimized treatment option for CVD management as it has the potential to act directly on heart tissue as well as to improve obesity-related metabolic risk factors with a potent BWL Indirect effects of BWL on cardiovascular diseases





American Diabetes Association's (ADA) 84th Scientific Sessions, Orlando, FL USA; June 21-24, 2024

METHODS



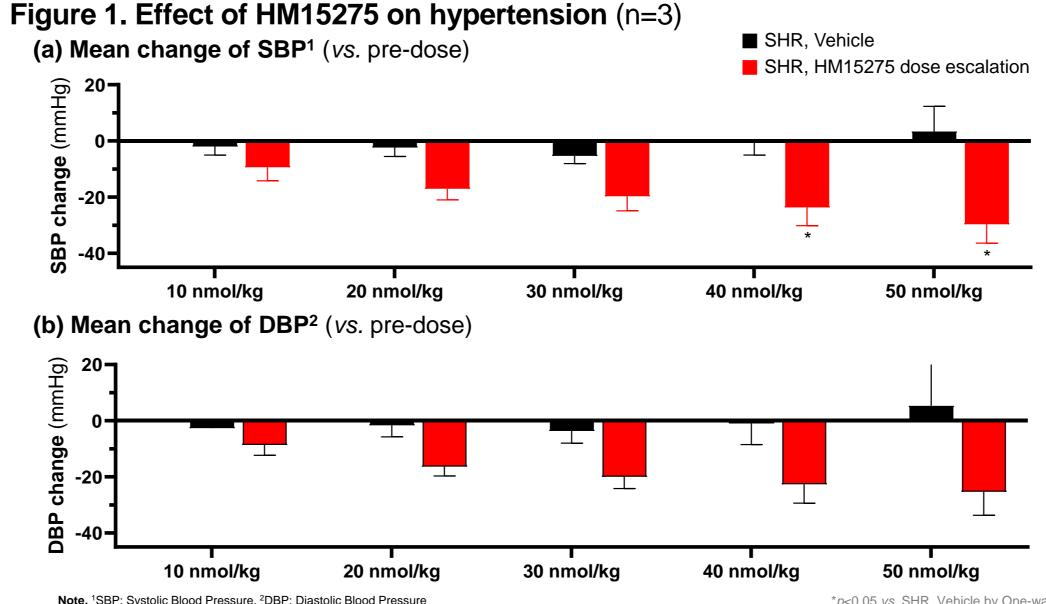
followed by tissue analysis [Study 2].

Seon Myeong Lee¹, Jung Kuk Kim¹, Eun Jin Park¹, Hyereyeon Kang¹, Jeong A Kim¹, Yohan Kim¹, Sung Hee Hong¹, Sungmin Bae¹, Sang Hyun Lee¹, In Young Choi^{1, *}

• To evaluate therapeutic effect of HM15275 on hypertension-induced cardiac hypertrophy and fibrosis, HM15275 (or TZP) was administered for 16 weeks,

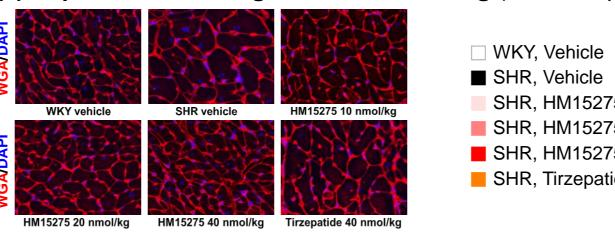
Proposed Direct targets of HM15275

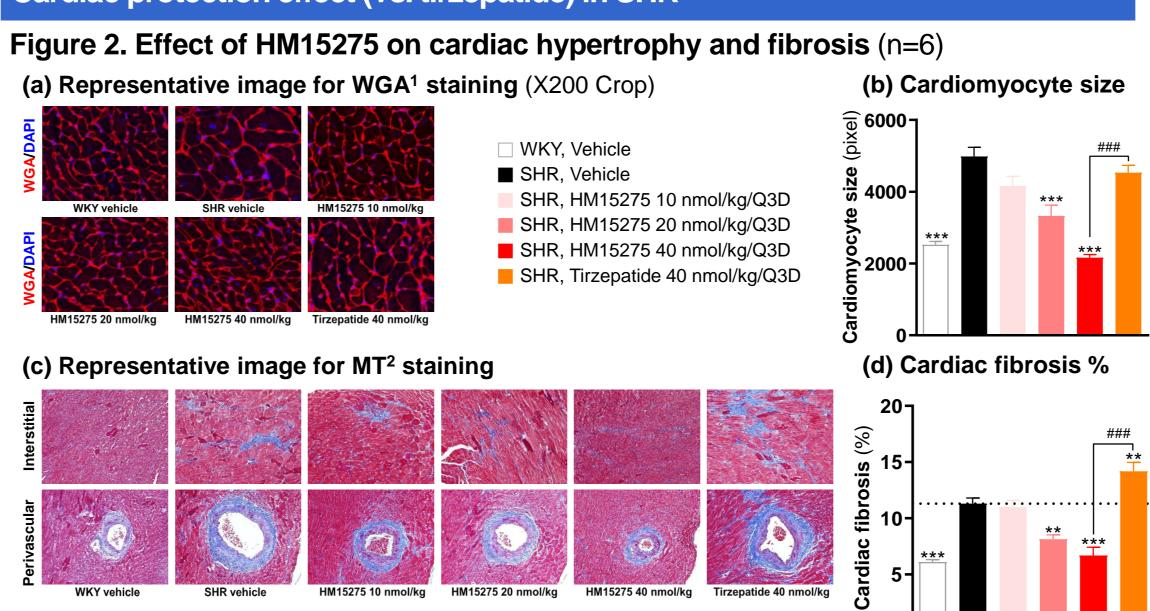
RESULTS Blood pressure lowering effect in SHR



In SHR, HM15175 treatment reduced both SBP and DBP in a dose-dependent manner

Cardiac protection effect (vs. tirzepatide) in SHR





Note. ¹WGA: Wheat germ agglutinin binds to glycoproteins of the cell membrane to determine cross sectional area, ²MT: Masson's trichrome

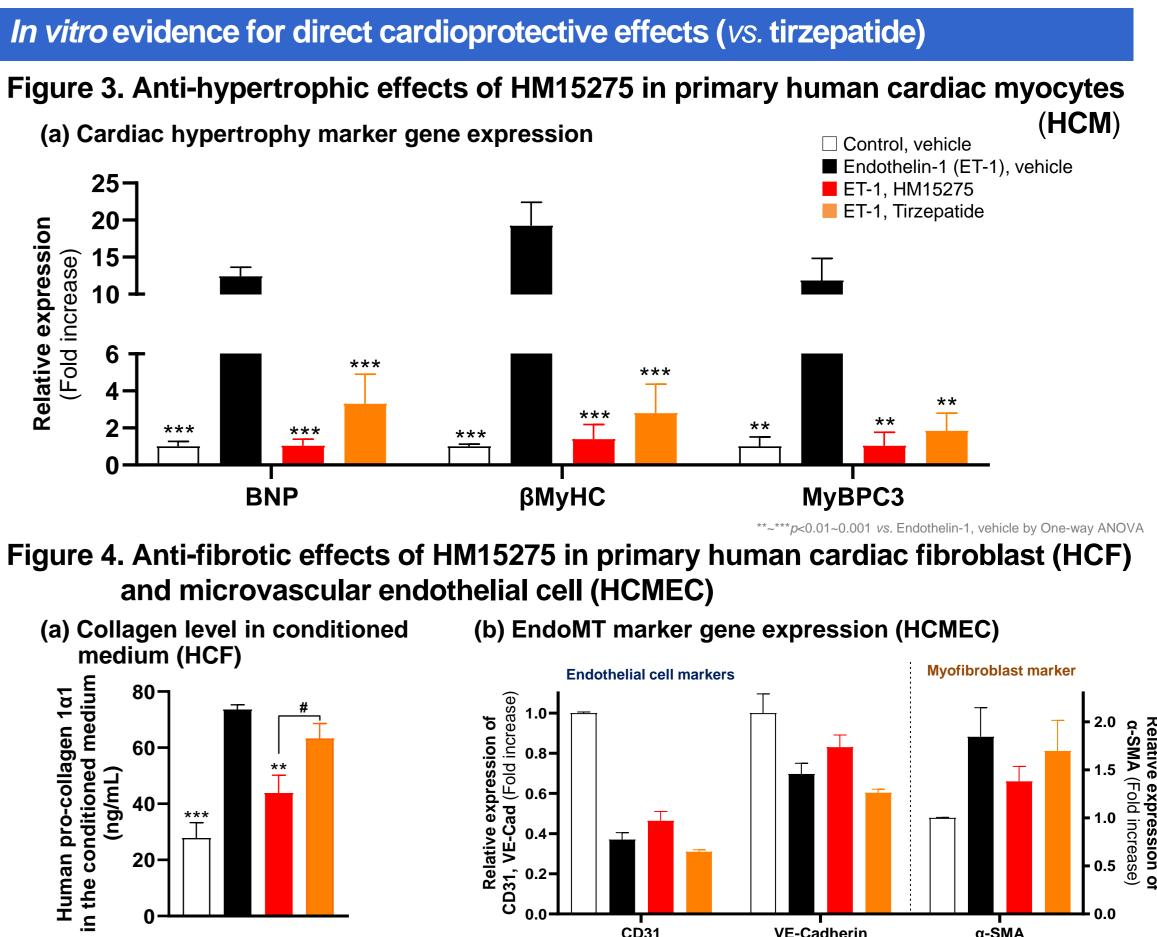
~*p<0.01~0.001 vs. SHR, Vehicle by One-way ANOVA, ###p<0.001 by unpaired t-test > In SHR, HM15275 effectively improved cardiac hypertrophy and perivascular and interstitial fibrosis, demonstrating therapeutic potential of HM15275 on CVD

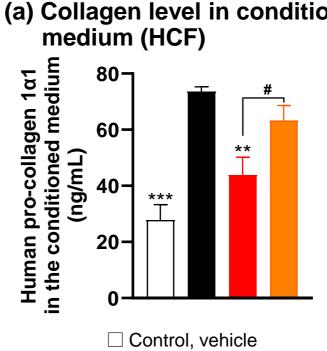


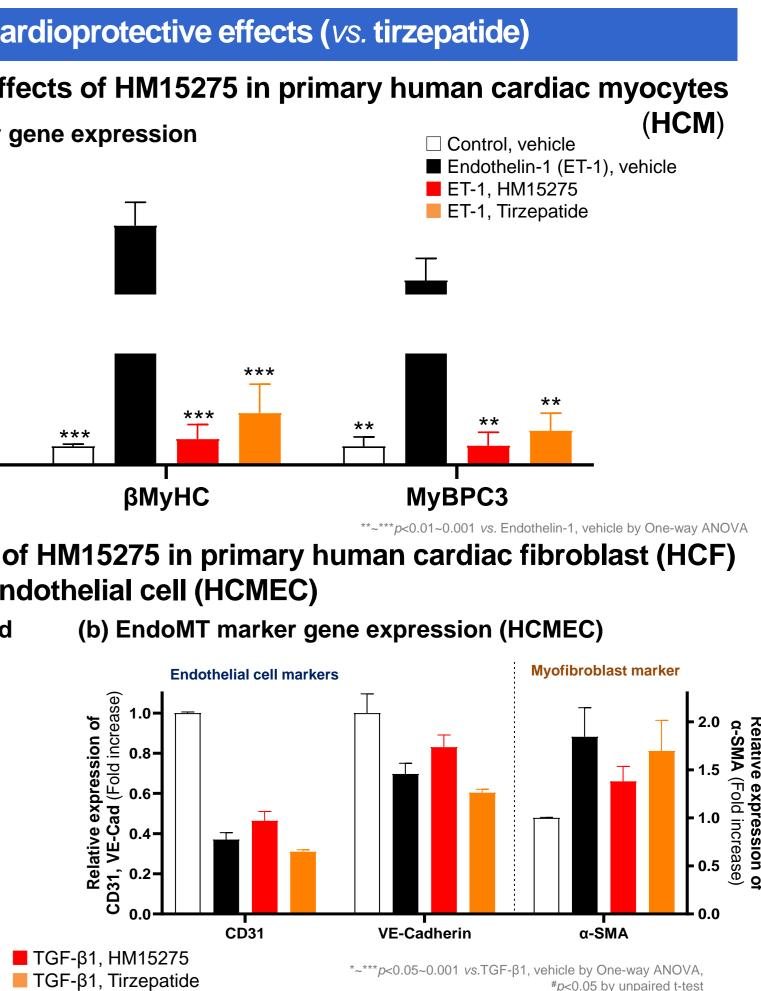


p<0.05 vs. SHR, Vehicle by One-way ANOVA

*Corresponding author: In Young Choi (iychoi@hanmi.co.kr)







> HM15275 not only prevented ET-1-induced human cardiomyocytes hypertrophy, but also TGF-β induced myofibroblast activation (FMT, EndoMT) in cardiac fibroblasts and endothelial cells, demonstrating the direct cardiac tissue improvement effect of HM15275

CONCLUSIONS

 \blacksquare TGF- β 1, vehicle

- HM15275 has been confirmed to have excellent BWL efficacy in preclinical studies (please visit 776-P), which is expected to improve indirect cardiovascular disease
- HM15275 is efficacious for BP lowering and cardiac protection in SHR
- Notably, HM15275 treatment reduces human cardiomyocytes hypertrophy and myofibroblast activation, indicating direct cardioprotective effects of HM15275
- Similar benefits were also demonstrated in kidney tissue/function of SHR and animal models of heart failure (please visit 799-P and LB-1872)
- Both for in vitro and in vivo setting, more benefits of HM15275 were demonstrated compared to tirzepatide, demonstrating the essential role of glucagon engagement for direct tissue improvement effect
- Therefore, HM15275 might provide beneficial effects on CVD improvement in addition to obesity management, and the clinical relevance of these findings will be evaluated

